

CHITINASE from Clostridium thermocellum (Lot 141201b)

Recombinant

E-CHITN 10/19

(EC 3.2.1.14) chitodextrinase; I,4- β -poly-N-acetylglucosaminidase

CAZy Family: GH18 CAS: 9001-06-3

PROPERTIES

I. ELECTROPHORETIC PURITY:

- Single band on SDS-gel electrophoresis (MW ~ 53,000)
- One major band on isoelectric focusing (pl ~ 5.01)

2. SPECIFIC ACTIVITY:

0.3 U/mg protein (on p-nitrophenyl-β-triacetylchitotriose) at pH 6.2 and 40°C

One Unit of chitinase activity is defined as the amount of enzyme required to release one μ mole of p-nitrophenol per minute from p-nitrophenyl- β -triacetylchitotriose (2.5 mM) in MES buffer (100 mM), pH 6.2 at 40°C.

3. SPECIFICITY:

Random hydrolysis of N-acetyl-beta-D-glucosaminide (1-4)-beta-linkages in chitin and chitodextrins

4. RELATIVE RATES OF HYDROLYSIS OF SUBSTRATES:

Substrate	%	
p-Nitrophenyl N,N',N"-triacetyl-β-chitotriose	100	
p-Nitrophenyl-N,N'-diacetyl-β-chitobioside	42	
Colloidal chitin (+ hexosaminidase)	32	
Colloidal chitin	11	

Action on pNP-substrates and polysaccharides or oligosaccharides was determined at a final substrate concentration of 2.5 mM and 5 mg/mL, respectively, in MES buffer (100 mM), pH 6.2 at 40° C.

5. PHYSICOCHEMICAL PROPERTIES:

Recommended conditions of use are at pH 5.5-6.5 and up to 40°C

pH Optima: 6.2

pH Stability: 5.5-8.0 (> 75% control activity after 24 h at 4°C)

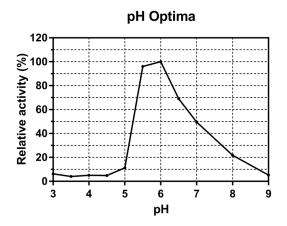
Temperature Optima: 40°C (10 min reaction)

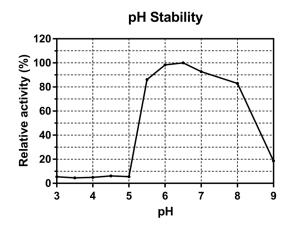
Temperature Stability: 30°C (> 75% control activity after 15 min incubation at temperature)

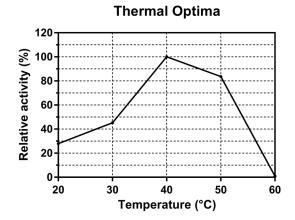
6. STORAGE CONDITIONS:

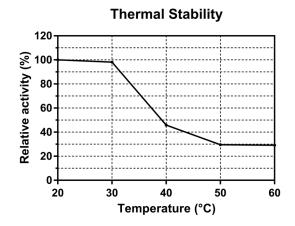
The enzyme is supplied as an ammonium sulphate suspension containing 0.02% (w/v) sodium azide and should be stored at 4°C. For assay, this enzyme should be diluted in MES buffer (100 mM), pH 6.2. **Swirl to mix the enzyme immediately prior to use.**

7. EXPERIMENTAL DATA:









8. REFERENCES:

Zverlov, V.V., Fuchs, K. P. & Schwarz, W. H. (2002). Chi I 8A, the endochitinase in the cellulosome of the thermophilic, cellulolytic bacterium *Clostridium thermocellum*. Applied and Environmental Microbiology, 68(6), 3176-9.