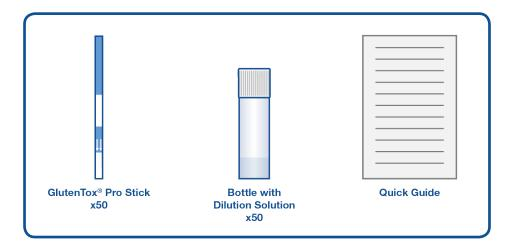


GlutenTox-Pro Surface Fast

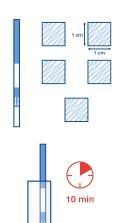
Quick Guide





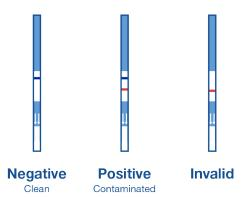
Test procedure

- 1. Rub the white, cotton wool side of the stick against five areas of 1cm²/ 0.16 in² or along a rectangle of 5 x 1 cm/0.16 x 1.97 in. Choose 5 representative areas distributed along the surface.
- 2. Open the dilution solution bottle and put the white end of the stick in contact with the liquid.
- Let it stand in the bottle and wait 10 minutes. If a red line appears at 4 minutes, the working surface has a content in gluten equivalent to > 10 ppm.



Results interpretation

1. Final reading at 10 minutes



2. Initial reading at 4 minutes

